FALL 2017 CLASSROOM SURVEY

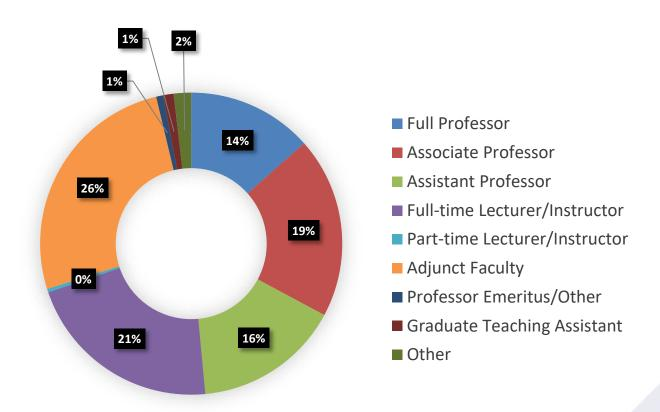
FACULTY PREFERENCES – SURVEY RESULTS



SURVEY RESPONSE OVERVIEW

- Nov 15, 2017 Dec 28, 2017 (43 days)
- 268 complete responses &
 69 incomplete responses
 (total 337, 44% response rate)
- Most disciplines represented
- 57% teach undergrad courses
- 65% teach 12-39 student classes
- Classrooms in all buildings rated

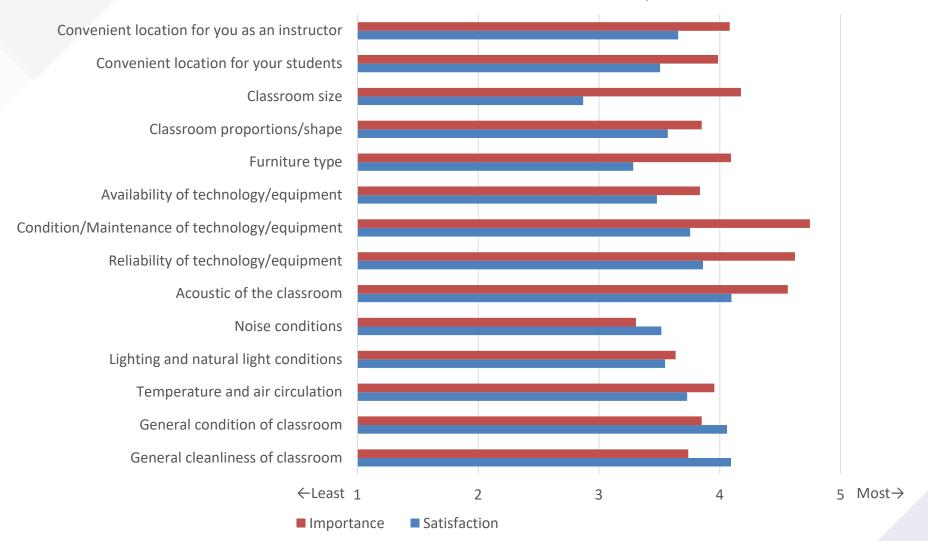
^{*} Only complete responses were used in analyses





PERCEPTION TO VARIOUS ASPECTS OF CLASSROOM SPACE

- 1. How satisfied are you with each of the following aspects of classroom spaces on campus?
- 2. How important to you are each of the following aspects of a classroom space?





MOST FAVORITE CLASSROOMS

(Top 14)

- HSS 155
- Ball 210
- HSS 120
- HSS 130
- Dugan 207
- HSS 140
- HSS 150
- Kitson 306
- Olney 115
- Ball 206
- Olney 218
- Olney 519
- Olsen 106
- PTB 150



HSS 155



Ball 210



Kitson 306



Olney 115



Olney 218



Olsen 106

Top Reasons:

- 1. Instructor Convenience
- 4. Tech Reliability

- 2. Classroom Size
- 5. Student Convenience

3. Tech Availability



LEAST FAVORITE CLASSROOM

(Top 14)

- Falmouth 309
- Coburn 103
- Coburn 402
- Ball 313
- Coburn 303
- Southwick 401
- Southwick 403
- Southwick 405
- Coburn 401
- Coburn B9
- Dugan 101
- Olsen 503
- Southwick 404
- Weed LH2



Falmouth 309



Southwick 405



Olsen 503



Coburn 103



Coburn B9



Weed LH2

Top Reasons:

- 1. Temperature and air
- 2. Classroom shape & general condition

3. Noise

4. Furniture type

5. Lighting/natural light



CLASSROOM FLEXIBILITY/ MOBILE FURNITURE

Which type of classroom layout do you most prefer to teach in?

Node chairs 44%



Shallowlytiered seating 20%

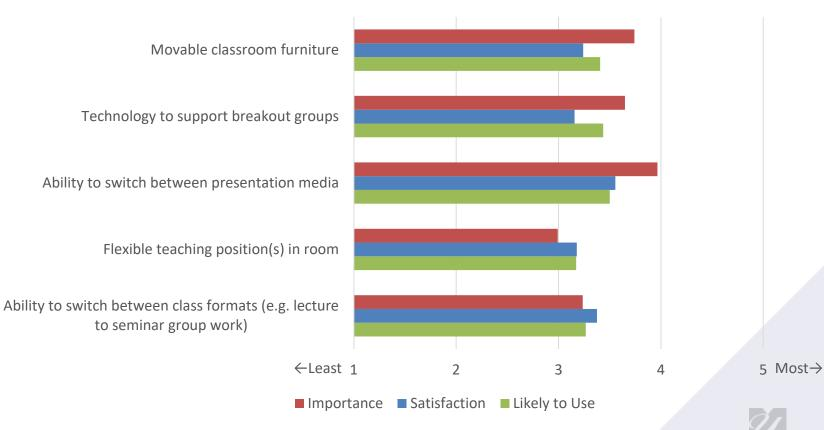


Tiered Lecture Hall 5%



Movable tables/chairs 31%

- 1. How important to you are each of the following aspects of classroom flexibility?
- 2. How satisfied are you with each of the following aspects of classroom flexibility on campus?
- 3. If the following were more available on campus, how likely would you be to use them?





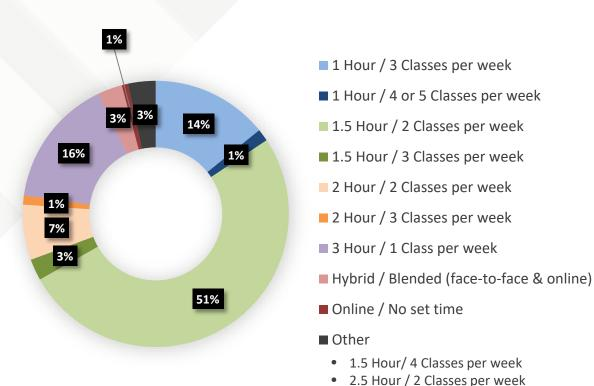
ADDITIONAL OBSERVATIONS

- Most would prefer to teach 2 90-minute classes per week
- Most would like to see 15 minutes between classes
- Nearly all feel the campus has classrooms that fit their preferred teaching style, but they are not always scheduled in those rooms
- Nearly all think they integrate technology in their teaching
- Nearly all think technology positively impacts student learning outcomes
- Primary technologies used are Blackboard, PowerPoint, & videos
- Very few use gaming, social media, audience/class response tools, or podcasts
- Lecture capture, online databases, & special disciplinary software are also not well-used



CLASS SCHEDULING

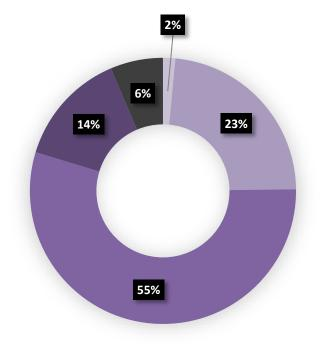
What is your preference on class scheduling block?



• 2.75 Hour / 2 Classes per week

"It depends" No preference

What is your preference for the minimum time in between classes?

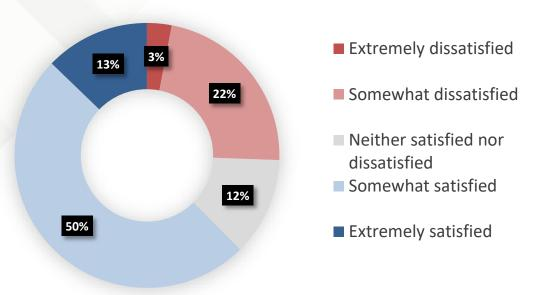


- 5 Minutes
- 10 Minutes
- 15 Minutes
- 20 Minutes
- Other
 - 30 minutes
- 60 minutes
- 60-90 minutes
- Reasonable travel time b/w North & South Campus
- "It depends"
- No preference

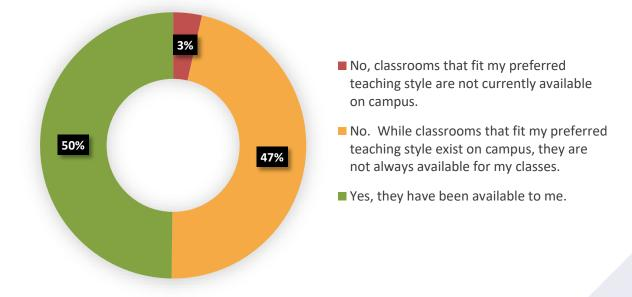


GENERAL SATISFACTION FOR CLASSROOMS ON CAMPUS

Overall, how satisfied are you with classrooms and instructional space on campus?



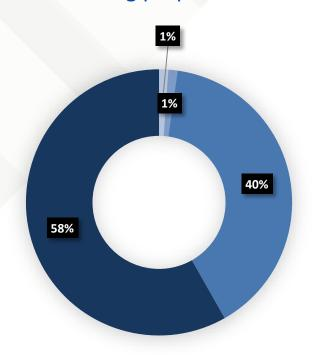
During the past school year, have classrooms fitting your preferred teaching style been available to you on campus?





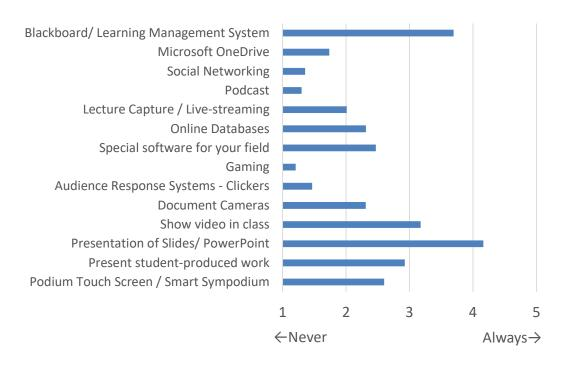
USE OF TECHNOLOGY FOR TEACHING

How would you rate your own use of technology for teaching purposes?



- I do not use technology and I am not interested in using technology in my teaching.
- I do not use technology but would be interested in learning how to incorporate it into my teaching.
- I incorporate some technology in my teaching.
- Technology is highly integrated in my teaching.

How often do you use the following technologies for teaching purposes?



How do you feel the use of technology in the classroom affects student learning and instructor effectiveness?



